



SOLAR LIGHT TUBE Heavy Floor Models *Passable flat domes*

They are ecological systems, where natural light is captured and directed through internally coated tube by highly reflective material, which minimizes the dispersion of the rays and allows a supply of light at considerable distances, without heat or cold transfer.

Made with robust materials, are resistant to the most severe weather conditions.

Studies indicate an average of about 80% of working hours indoors can be performed with natural light, thus contributing directly to reducing energy consumption and consequently to improve the energy efficiency of buildings. The Heavy Floor models allow a perfect installation of the Chatron Solar Tube on floors, getting the diffuser built-in without any kind of overhang.



Heavy Floor Model for TS 300. They can also be produced in rectangular formats and with other dimensions. Structural accessory of walk to be cast or installed above the waterproofing.

Distributor:

Factory: Travessa da Zona Industrial - 1, nº 95 Rossio, 3730-601 Vila Cova do Perrinho, Vale de Cambra, PORTUGAL. Tel. (+351) 256 472 888 Fax: (+351) 256 425 794 Email: comercial@chatron.pt Url: www.chatron.pt








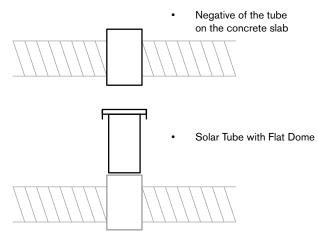


UNIÃO EUROPEIA Fundo Europeu de Desenvolvimento Regional



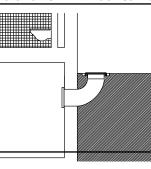


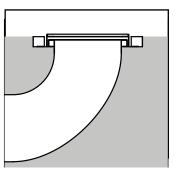
Vertical Installation



Double tempered glass 24mm thick with border. Base protection in 3mm thick stainless steel.

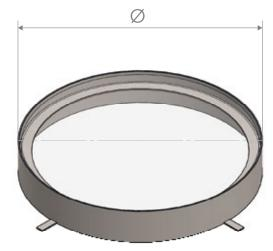
Installation with 90° curve

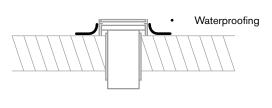


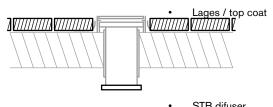




Available Models	TS-HF-300	TS-HF-530	TS-HF-750
Outside diameter	365 mm	595 mm	815 mm







STB difuser