

future's in the making

NIOS nanomechanical testers

Main features

Modular design

Combination of more than 20 indentation and scratching techniques + AFM and optical profilometry


Flexible configuration

From simple device for particular scientific task to wide-range indenter for complex investigations

Universal wide-range indenter

Two indentation modules with total force load ranges from 10 μN to 50 N available

Whole forces range, up to 50 N, is available without replacement of any module or reinstallation of the sample (for Advanced configuration)



High accuracy probe's positioning

Probe's positioning accuracy is 1.5 nm for the nanosclerometry head module

Option of choosing the indent point by high accuracy SPM topography image

Programmable force load range

Force load range from 100 μN to 50 N with force noise floor resolution down to 0.8 μN , available by the same indentation module

Transparent indenter

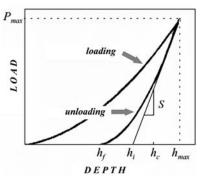
Unique option of video indentation + Raman analysis at once

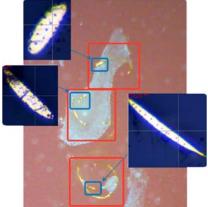
Instrumented indentation test (ISO 14577)


Study of loading/unloading curves for hardness and elasticity calculation

Using optical microscope to choose the indent points

Making a grid of indents and overlapping hardness and optical images







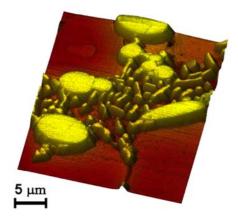


future's in the making


Nanosclerometry head. Unique combination of SPM and indentation tools in the same unit



- Indenter movement by the integrated piezo scanner of 100x100x10 μm range
- Positioning accuracy down to 1.5 nm
- Indentation, scratching and wear tests with the force load range up to 50 mN
- Getting in-situ AFM topography scans to choose point of the interest and to analyze indentation/scratching results



Topography: before indentation




Topography: after indentation

Transparent indenter. Direct optical visualization of the indentation process


- No analogues in the market
- Nano-indentation + Raman

 Direct visualization of the

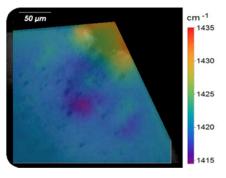
Direct visualization of the indentation process



Surface observation during scratching



Raman mapping during the indentation process



+7 (800) 700-65-55 info@ostec-instruments.com



future's in the making

All configurations and specifications are subject to change without notice