Measurement and Sensor Systems



Rope Length Transmitter



Rope Length Transmitter

Rope Length Transmitters were used for length and speed measurements of linear movement operations in several applications. Particularly they are easy to mount and have flexible designs.

Besides a number of customized solutions we have three standard designs which can be used in different applications for length measurements.

All three designs contain in a flat plastic or robust aluminium casing a low-mass high-precise measuring drum with extremely solid spring-return. The winding of the robust high-flexible steel rope will be on one layer.

All standard designs have a flange, coupling or gear adaptation and were suitable for adaptation of an own encoder systems or for customary in trade encoder systems.

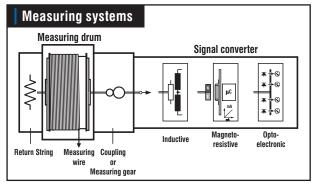
Application range











Series



Low-cost versions for measuring ranges up to max. 5.000 mm

- flat design
- light-weight plastic design
- drum bearing carried out by the shaft of the flanged encoder
- various mounting possibilities
- possibility to attach all encoding systems customary in trade with servo mount sizes 13 and 23



Low-priced metal design for measuring ranges up to max. 15.000 mm

- robust drum casing, material: aluminium
- low-priced option to SL-series
- possibility to attach all encoding systems customary in trade with servo mount sizes 13 and 23 via backlash compensated coupling or backlash compensated gearing
- axial fixed wire drum with forced winding of measuring wire



Robust, industrial version for large measuring length up to max. 60.000 mm

- patented drum drive with regard to wire withdrawal via threaded spindle
- advanced working reliability and measuring accuracy
- robust drum casing, material: aluminium
- possibility to attach all encoding systems customary in trade with servo mount sizes 13 and 23 by means of backlash compensated coupling or backlash compensated gearing
- flexible mounting of all accessory parts possible

Rope Length Transmitter of series SL00

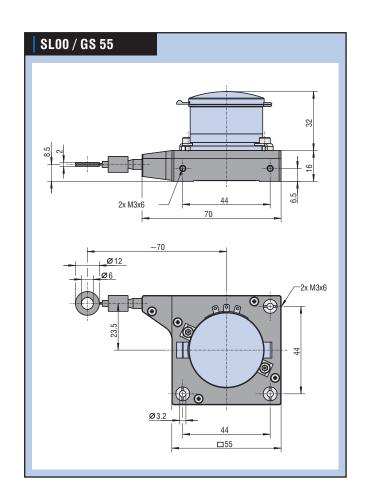


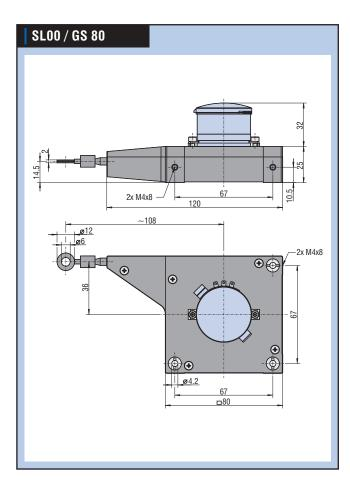
- measuring length up to 5.000 mm
- low-cost version
- flat design
- light-weight plastic design
- manifold fastening possibilities
- drum bearing will be carried out by shaft of flanged encoder, encoder is available in potentiometric, magnetic or optic system
- possibility to attach all encoding systems customary in trade
- with stainless-steel measuring wire
- measuring drum made of aluminium with forced winding of measuring wire

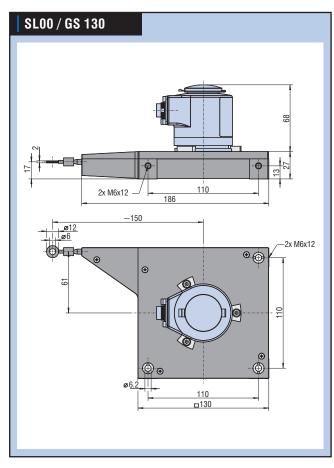
Technical data	SL00 125 GS 55	SL00 1250 GS 55	SL00 200 GS 80	SL00 3000 GS 80	SL00 350 GS 130	SL00 5000 GS 130		
Measuring length up to	0,125 m	1,25 m	0,2 m	3 m	0,35 m	5 m		
Casing material	plastic, Noryl							
Circumference of drum (incl. wire)	150 mm	150 mm	230 mm	230 mm	385 mm	385 mm		
Measuring wire Ø	0,81 mm	0,45 mm	0,81 mm	0,55 mm	0,81 mm	0,55 mm		
Material of measuring wire		•	1.4	401	•			
Linearity *	± 0,01 %							
Reproducibility	0,005 %							
Hysteresis	0,1 %							
Speed adjustment	8 m / s	6 m / s	8 m / s	6 m / s	4 m / s	3 m / s		
Spring return strength	1,4 N	1 - 1,4 N	6,3 N	5 - 6,3 N	7 N	4,5 - 7 N		
Life cycle (typical) **	up to 1 million complete reversal cycle							
Temperature range	− 30° C up to +70° C							
IP code	IP 50							
Weight (without encoder)	80 g	80 g	250 g	250 g	800 g	800 g		

Please see for technical data of FSG encoder the chart on page 10.

- * $\,$ referring to measuring value of Rope Length Mechanic without encoder system
- ** The life cycle is dependent to the type of load. Factors of influence are: environmental conditions, mounting conditions, used measuring range, traverse speed as well as acceleration.







Rope Length Transmitter of series SLO

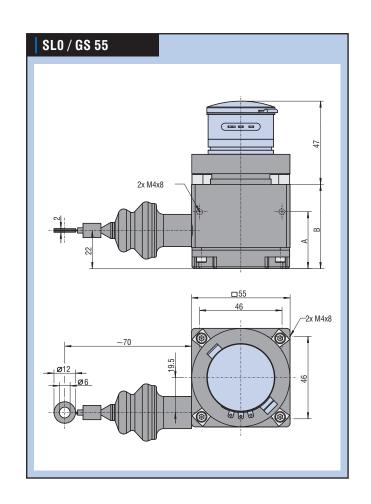


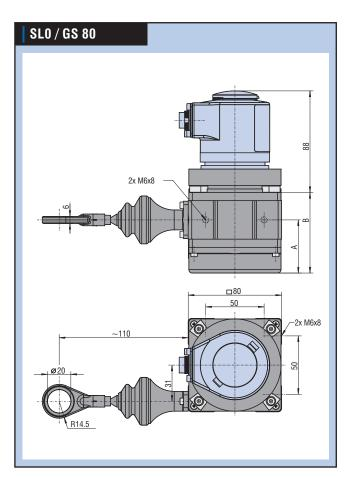
- measuring length up to 5.000 mm
- in special design max. measuring length up to 15.000 mm possible
- robust drum casing, material: aluminium
- low-priced option to SL-series
- forced winding of measuring wire on axial fixed anodised aluminium drum will be made via an upstream inlet point which is secured by a bellow

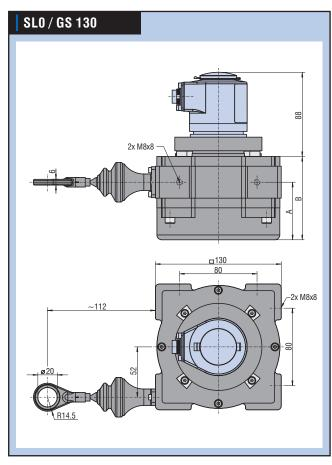
Technical data	SLO 1 GS 55	SLO GS	SLO 5 GS 130				
Measuring length up to	1,25 m	2 m	5 m				
Casing material	aluminium, anodized						
Circumference of drum (incl. wire)	125 mm	200 mm	333,3 mm				
Measuring wire \varnothing	0,55 mm						
Material of measuring wire	1.4401						
Linearity *	± 0,1 %						
Reproducibility *	0,1 %						
Hysteresis *	0,1 %						
Speed adjustment	8 m / s						
Spring-return strength	4 - 6 N	5 - 15 N 15 - 20 N					
Life cycle (typical) **	up to 1 million complete reversal cycle						
Temperature range	– 30° C up to +70° C						
IP code	IP 64						
Weight (without encoder)	0,5 kg	1 kg 1,1 kg 2 kg					
Dimensions (in mm)							
A	32	35	45	59			
В	47	58	68	86			

Please see for technical data of FSG encoder the chart on page 10.

- * referring to measuring value of Rope Length Mechanic without encoder system
- ** The life cycle is dependent to the type of load. Factors of influence are: environmental conditions, mounting conditions, used measuring range, traverse speed as well as acceleration.







Rope Length Transmitter of series SL



- measuring length up to 60.000 mm
- patented wire drum mechanic: A high-flexible measuring wire, made of rust- and acid-proofed stainless steel, will be winded on a precise measuring drum which will be powered by a spiral spring. During this winding operation, the measuring drum will be staggered via a threaded spindle in axial direction, so that the measuring wire will be winded parallel always in
- robust drum casing, material: aluminium
- high reliability and accuracy of measurement
- possibility to mount all accessories to improve the use; guide pulley, compressed air attachment etc.
- possibility to attach all encoding systems customary
- Ex-approval available €x

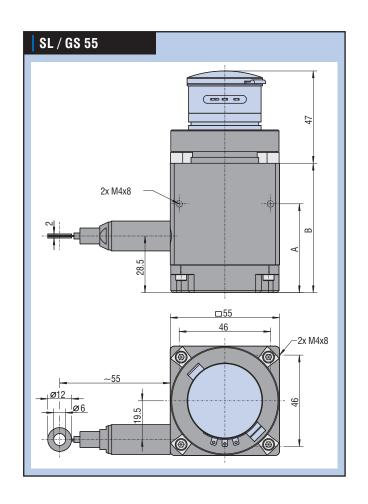
a constant pitch.

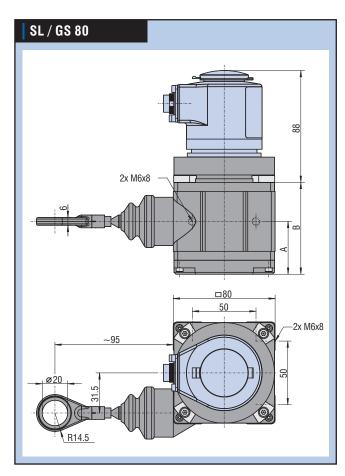


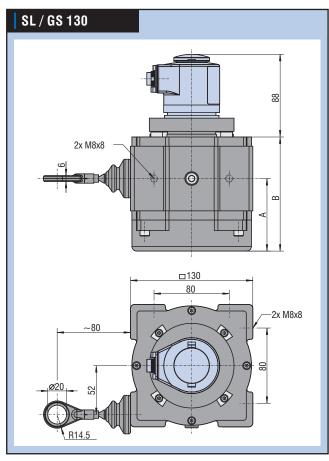
Technical data	SL 3002 GS 55	SL 30013003 GS 80			SL 30053030 GS 130				SL 30303060 GS 190						
Measuring length up to	2 m	1 m	2 m	3 m	5 m	10 m	15 m	20 m	25 m	30 m	30 m	35 m	40 m	50 m	60 m
Casing material						aluminium, anodized									
Circumference of drum (incl. wire)	125 mm 200 mm				334,1 mm / 332,4 mm ***				491,5 mm						
Measuring wire Ø	0,55 mm		1,35 mn	n		1,35	mm / 0	,81 mr	n ***		1,35 mm				
Material of measuring wire		1.4401													
Linearity *							± 0	,1 %							
Reproducibility *	0,1 %														
Hysteresis *	0,05 %														
Speed adjustment	8 m / s	8 m / s 8 m / s			8 m/s 6 m/s 3 m/s			4 m / s							
Spring-return strength	4 - 8 N	4 - 8 N 5 - 15 N 10 - 21 N 18 - 37 N													
Life cycle (typical) **	up to 1 million complete reversal cycle														
Temperature range	− 30° C up to +70° C														
IP code	IP 64														
Weight (without encoder)	0,6 kg	0,9 kg	1,1 kg	1,5 kg	2,5 kg	3,5 kg	5 kg	6 kg	7,5 kg	8,5 kg	14,2 kg	16 kg	20 kg	14,5 kg	15,5 kg
Dimensions (in mm)															
A ***	45	34	42	60	77	100	147	169	216	238	173	188	203	195	210
B ***	65	57	72	98	122	167	236	281	350	395	285	315	346	292	322

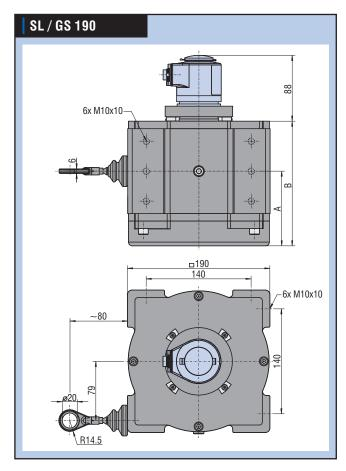
Please see for technical data of FSG encoder the chart on page 10.

- referring to measuring value of Rope Length Mechanic without encoder system
- The life cycle is dependent to the type of load. Factors of influence are: environmental conditions, mounting conditions, used measuring range, traverse speed as well as acceleration.
- *** While using a measuring wire with \varnothing 0.81 mm the model is shortened.









Characteristics of FSG-encoders

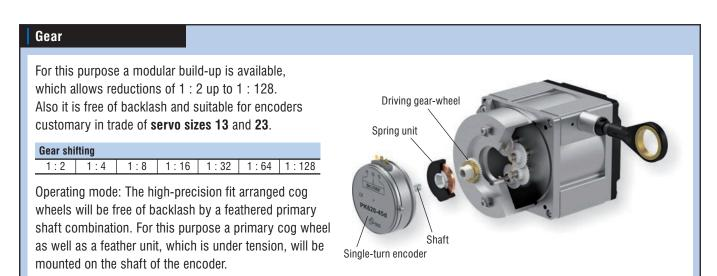
System	S		Potentiome	tric systems	Magnetic systems					
Models				Cit	Ó					
Туре		PK 613		PK 1023	МН	613	MH 1023			
Singleturn	n / Multiturn	singleturn	multiturn	singleturn	singleturn multiturn		singleturn	multiturn		
Servo size	е	1	3	23	1	13		23		
Casing Ø		36,5	mm	60 mm	36,5	mm	60 mm			
Shaft Ø		6 r	nm	6 / 10 mm	6 r	nm	6 / 10 mm			
Rotary an	gle max.	352°	5632°	355°	360°	5760°	360°	23040°		
Rotation r	nax.	1	16	1	1	16	1	64		
Voltage ou	utput	-	_	0 - 10 V	0 -	10 V	0 -	0 - 10 V		
Current or	utput	-		4 - 20 mA	4 - 2	4 - 20 mA		4 - 20 mA		
R-output		1, 2, 5, 10 kΩ		1, 2, 5, 10 kΩ	-		-			
Bus output		-	_	-	-		CAN / CANopen			
Redundant electronic		-	_	1, 2, 5, 10 kΩ		-		4 - 20 mA / CAN		
Signal trim via		-	_	trimmer	but	tons	buttons or CAN-Bus			
Linearity		± 0),2 %	± 0,2 %	± 0),3 %	± 0	,2 %		
Resolution	lution ∞		∞	12 bit	12 bit 16 bit		bit			
Supply		-	_	18 - 33 V DC	DC 18 - 33 V DC		18 - 3	18 - 33 V DC		
Current in	put	-	_	< 80 mA < 80 mA		< 80 mA				
IP code u	p to	IP	40	IP 65	IP 65		IP	IP 65		
Gender		strand,	nd / faston plug / cable solder connection / cable		plug / cable					
Weight		10	0 g	400 g	10	100 g		400 g		
SL00 GS 55		~	/		•	/				
	GS 80	✓		✓	✓		✓			
	GS 130			✓				✓		
SL0	GS 55		/		-	/				
	GS 80			✓			~	/		
	GS 130			~			•	/		
SL 3000	GS 55	-	/		✓					
	GS 80			~			•	/		
	GS 130			~			~	/		
	GS 190			✓				/		

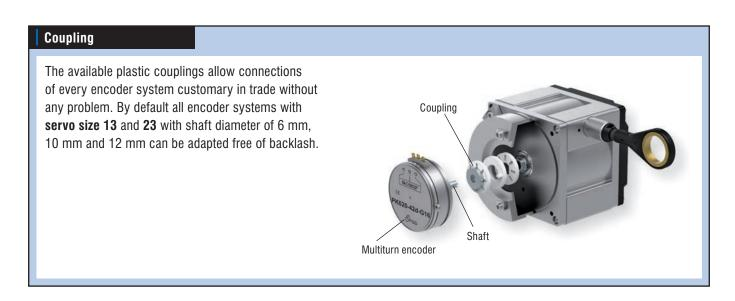
The complete assortment of encoder types can be found in FSG catalogue Precision Rotary Transducer.

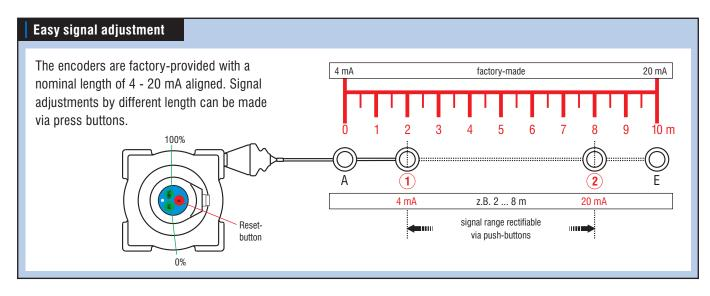
General data						
Casing material	aluminium, anodised, partly coated, special version: salt-water proofed hart-coated					
Temperature range	– 30°C up to +80°C, different ranges on request					
Testing voltage	500 V, 50 Hz, 1 min					
EMC	EN 61 000-6-2 / EN 61 000-6-4					
Shock / Vibration	50 g, 6 ms / 4 g Sinus 5 - 100 Hz					
Current output	$R_{L} \le 600\Omega$ 3-wire system, 2- and 4-wire systems on request					
Voltage output	$R_i \ge 10 \text{ k}\Omega \text{ 4-wire system}$					
Supply voltage	18 - 33 V DC, different supplies on request					

Mounting of Encoders

The signal output of length measurement is carried out via an mounted single or multiturn encoder. For a length measurement with more than one drum rotation the mounting of the singleturn encoder is carried out via a gear. For the adaptation of the multiturn encoder a multitude of couplings for the different shaft diameters are available.






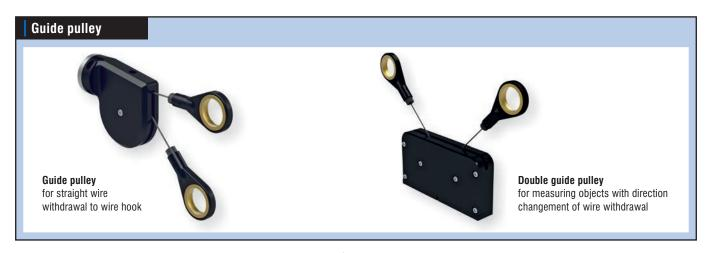


Accessories

With the extensive accessories, almost every length measuring requirement can be solved – also under most difficult application and environmental conditions. Couplings and measuring gears with adapter flange are designable for all encoder systems customary in trade.









EC-prototype test certificate (optional) TÜV 03 ATEX 7131 X Ex II 2G cT5



Standard surfaces aluminium anodised

Option: seawater-resistant hart-coated or seawater-resistant protective lacquer

User-defined designs

SL3001-.../GS 55

- measuring length max. 1.250 mm
- compact Rope Length Transducer with integrated encoder system
- signal outputs: incremental, potentiometric, analogue, digital
- applications: automation, wood industry



SL04-.../GS 160

- measuring length max. 4.000 mm
- robust Rope Length Transmitter with integrated encoder system
- measuring wire \varnothing 3 mm
- application: drill trucks



SL010-.../GS 125

- measuring length max. 10.000 mm
- space saving Rope Length Transmitter with integrated encoder system
- outer outline matched to installation condition
- application: road/rail tower vehicle



SL20-.../GS 190

- measuring length max. 20.000 mm
- open Rope Length Transmitter with attached encoder system
- measuring wire Ø 2 mm, drum with screwed-in flute
- application: casting bay



Applications



Construction and special-purpose vehicles

- for measurement of
 - · length of extension arm
 - \cdot position of support beam
 - · position of trolley
- positioning of
 - · moveable tools
 - · drilling rigs



Drilling platforms and other offshore applications

- positioning of mounting robots for drilling facility
- jib positioning of loading cranes
- determination of gear position of marine propeller



Industrial facilities

- fill level for
 - · grain stores
 - · biogas generation
- position recording of weir and dam gates
- length recording at machine tools

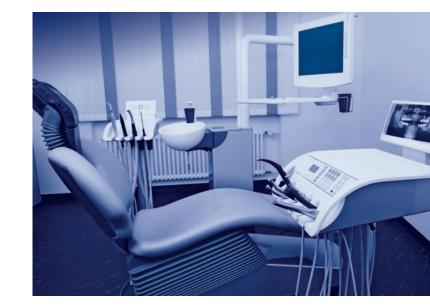
Mobile elevating working platforms as well as conveying systems

- height recording of working platforms
- detection of extension arm length
- positioning of theatre stages
- height determination of conveying systems at assembly lines



Medical engineering

- lifting mechanism and moving apparatus for examination tables
- positioning of medical equipment
- length recording for rehabilitation and sports equipment



Elevators and lifting systems

- height recording for elevators
- positioning of storage robots at high-bay rackings
- mobile lifting systems for container traffic





Berlin

Fernsteuergeräte Kurt Oelsch GmbH

Jahnstraße 68 + 70 D-12347 Berlin Phone +49 (0 30) 62 91 - 1 Fax +49 (0 30) 62 91 - 277



Kablow

FSG Fernsteuergeräte Meß- und Regeltechnik GmbH OT Kablow Mühlenweg 2-3 D-15712 Königs Wusterhausen Phone +49 (0 33 75) 269 - 0 Fax +49 (0 33 75) 269 - 277



Factory in Heppenheim

Heppenheim

Fernsteuergeräte
Kurt Oelsch GmbH & Co.KG
Weiherhausstraße 10
D-64646 Heppenheim
Phone +49 (0 62 52) 99 50 -0
Fax +49 (0 62 52) 72 05 -3



info@fernsteuergeraete.de www.fernsteuergeraete.de