

T-INOX

STAINLESS STEEL SERIES

2020 CATALOGUE

GASFEDERN - GAS SPRING - MOLLA A GAS





About Our Company

From Tradition

to Innovation

TGS started its industry adventure in early 70s by the producon of machining products for gas springs and various fields of industry. Our early gas spring producon steps started in 1992.

Day afer day we improved our manufacturing technologies and machinery equipments and caught world standards. In 2008 we started exporting our products to european countries and established our export company Tunatek Ltd. Co. for organizing our all export operations.

More than a quarter century of experience in gas spring producon ensures us self-confidence to provide our products all high level markets. Today we manufacture 5 different series in steel and stainless steel materials and dozens of different functions. Customers from about 50 countries and dozen of different industrial sectors rely on different kinds of gas springs made by TGS.









Quality Policy



All our products are designed, manufactured and delivered according to the most strict quality standards. Our experienced and specially trained employees monitor the adherence to our quality criteria in every phase of the production process. Tunalift gas springs are manufactured with the highest quality, environmentally friendly materials.

We are certified in accordance with DIN ISO 9001:2015. Our quality program starts with implementing strict quality controls on our purchase transactions. Permanent quality is guaranteed due to the uncompromisingly monitoring of raw materials, an aggressive testing program and a redundant quality control program throughout the production process.

TGS products are continuously tested to ensure reliability, long life and over all product safety for your highest satisfaction. Using our test and development laboratory, products and technology are constantly being improved.













APPLICATION FIELDS



SPRING CHARACTERISTICS

₺ 7



6-15 SERIES ₽ 8



8-18 SERIES **& 10**



₺ 12 10-22 SERIES



14-28 SERIES **& 14**



TGS SAFETY LOCK **& 16**



M-JOINT **& 17**



APPLICATION FIELDS OF T-INOX GAS SPRINGS







T-INOX STAINLESS CATALOGUE







Most common applications are;

- Automotive and Trucking Equipment
- Passenger/Locomotive Applications
- Food Processing Equipment
- Military Transport/Vehicles
- Commercial/Recreational Marine Equipment
- Defense Weapons Systems
- Medical/Pharmaceutical/Semi-conductor
- Naval Equipment/Top-side/Sub-sea
- Business Class Aircraft Interiors/Exteriors
- Commercial Aircraft Interiors/Exteriors

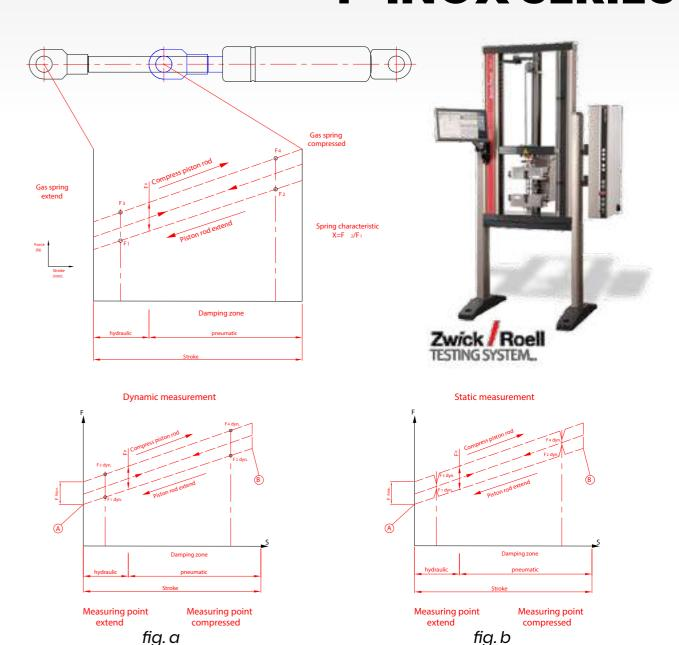
DEMONSTRATION VIDEO







Spring Characteristics T-INOX SERIES



The spring characteristic curve shows the force path of the gas spring over the stroke, from the extended to the retracted state and back. The spring characteristic illustrates the balance of power of F2/F1. For the design of gas springs, the force FI is,in addition to the dimensions, the most important criterion. The force FI is measured 5mm before the end of the extension movement and thus defies the value of the spring force.

Gas Spings are being measured by two methods; Dynamic measurement and Static measurement. In Dynamic measurement (fig.a) method test equipment records the force reaction during comression/extension at the same constant velocity. The Static measurement (fig.b(is performed with a constant speed similar to the Dynamic measurement. However, test equipmentinterrupts the motion at the measuring points and the spring force is being measured in a static condition.



ROD MOUNTING

MOUNTING

ADDITIONAL ACCESSORIES optional



select from

rate

pressure

optional

optional


Order Example











S	L	FI	REF.
STROKE LENGTH	EXTENDED LENGTH	PRESSURE RATE	NO
20	86	50N - 400N	IH.20.86
30	100	50N - 400N	IH.30.100
40	126	50N - 400N	IH.40.126
50	156	50N - 400N	IH.50.156
60	162	50N - 400N	IH.60.126
73	184	50N - 400N	IH.73.184
75	215	50N - 400N	IH.75.215
80	199	50N - 400N	IH.80.199
90	270	50N - 400N	IH.90.270
100	239	50N - 400N	IH.100.239
120	282	50N - 400N	IH.120.282
140	345	50N - 400N	IH.140.345
150	342	50N - 400N	IH.150.342



100	200	3014 40014	111.100.200
120	282	50N - 400N	IH.120.282
140	345	50N - 400N	IH.140.345
150	342	50N - 400N	IH.150.342
170	395	50N - 400N	IH.170.395
180	434	50N - 350N	IH.180.434
200	442	50N - 350N	IH.200.442



MJ15-10S /Extends L +10mm

MJ15-15S /Extends L +15mm

M-JOINT extends length of standard item with mounting on tube end. Please check page 17 for detailed information.





RV15 Order identification code:

Lets you to reduce gas spring pressure according to your requirement. Requires +10mm in extended length.



Ø15

The maintain the manufacture of the state of



NO

MOUNTING

MOUNTING

ADDITIONAL ACCESSORIES

optional




select from

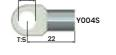
pressure rate

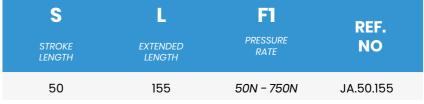
optional

optional

Order Example























160	370	50N - 750N	JA.160.370
170	394	50N - 750N	JA.170.394
180	409	50N - 750N	JA.180.409
200	450	50N - 750N	JA.200.450
220	491	50N - 750N	JA.220.491
250	550	50N - 750N	JA.250.550





Ø18

JOINT MJ18-105 / Extends L +10mm

MJ18-15S /Extends L +15mm

M-JOINT extends length of standard item with mounting on tube end. Please check page 17 for detailed information.









Order identification code:

LT18S

External mechanical lock, blocks gas spring in extended position. Please check page 15 for detailed information. Lets you to reduce gas spring pressure according to your requirement. Requires +10mm in extended length.



KA.100.248 - 500N - Y009S - B005S - RV22

pressure

rate

S

200

NO

select from

ROD MOUNTING

optional

MOUNTING

optional

FI

100N - 1200N

ACCESSORIES

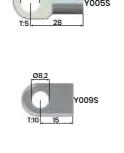
REF.

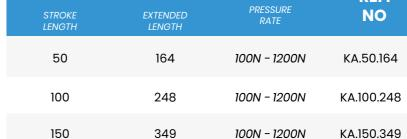
optional



Y005S







449









250	548	100N - 1200N	KA.250.548
290	650	100N - 1200N	KA.290.650
300	648	100N - 1200N	KA.300.648
350	741	100N - 1200N	KA.350.741
400	848	100N - 1200N	KA.400.848
450	964	100N - 1200N	KA.450.964
500	1064	100N - 1200N	KA.500.1064













LT22S

Lets you to reduce gas spring pressure according to your requirement. Requires +10mm in extended length.

Order identification code: External mechanical lock, blocks gas spring in extended position. Please check page 15 for detailed information.

M-JOINT extends length of standard item with mounting on tube end. Please check page 17 for detailed information.

NO

select from



LK.100.266 - 900N - Y039S - Y039S - RV28

optional

pressure

rate

MOUNTING

MOUNTING

optional

ACCESSORIES

optional





·					
010,2 Y039S	S STROKE LENGTH	EXTENDED LENGTH	F1 PRESSURE RATE	REF. NO	Y039S
	100	266	150N - 2500N	LK.100.266	
8074S	150	366	150N - 2500N	LK.150.366	B074S
,—30 →	200	466	150N - 2500N	LK.200.466	
J173S Ø13	250	566	150N - 2500N	LK.250.566	J1738
<u>v</u> → <u>M10</u>	300	666	150N - 2500N	LK.300.666	T
— 30 →	350	766	150N - 2500N	LK.350.766	_
PF\$03	400	862	150N - 2500N	LK.400.862	FS03
√, 40 , Ø14,2	450	962	150N - 2500N	LK.450.962	
MG56S	500	1060	150N - 2500N	LK.500.1066	MG56S









TSL LT28S

MJ28-15S /Extends L +15mm

「ÎVALVE



TGS Safety Lock (TSL) is an optional device which serves as external mechanical locking for T-INOX series gas springs. TSL operates automatically with spring loaded button. When the gas spring is in fully extended position TSL automatically blocks the moving way of the piston rod. In order to compress the gas spring back operator has to press "PRESS" button which is made of plastic. Even though main task of TSL is to prevent non-initiative falling downs, it also serves as piston rod protector from dirt, impacts and all kind of external damages.

ITEM	FOR	ØD	L	Stroke Shortage
LT18	8/18	24	S + 8	10MM
LT22	10/22	28	S + 8	10MM
LT28	120	32	S + 20	10MM



T-INOX STAINLESS CATALOGUE

M-JOINT EXTENDERS FOR T-INOX SERIES GAS SPRINGS


YouTube

M-JOINT is original gas spring length extender which designed and patented by TGS. It has monoblock steel design, which gives original tube end shape with both side connection thread (male-female) accordingly.

M-JOINT designed to give more variety to standard range T-MOTION, T-BLOCK, T-INOX, T-TRACTION and T-CLICK gas springs. This simple part will help distrubitors and stock keepers to keep less variety with maximum opportunity.



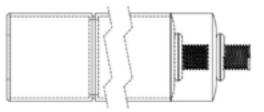




> Clutched form gives durability and resists all pressures.



A15: 400N **A22:** 1200N **A28**: 2500N > Tube end shape gives originally integrated part appearance.

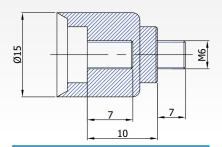




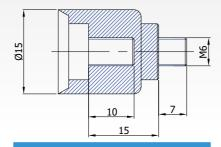




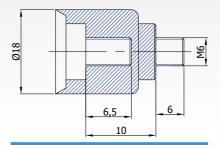
M-JOINT



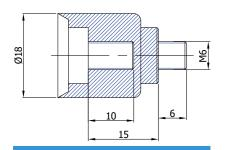
FEATU	KES	M119-109
Material Inf	ormation	Stainless steel / AISI 304
MJ15-10S/1		AISI 316
Compatible	e With	S15, S18



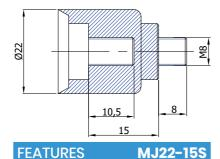
FEATURES	MJI9-199
Material Information	Stainless steel / AISI 304
MJ15-15S/1	AISI 316
Compatible With	\$15, \$18
Unit Weight	0.009 KG



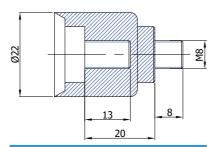
FEATURES	MJI0-109
Material Information	Stainless steel / AISI 304
MJ18-10S/1	AISI 316
Compatible With	S15, S18
Unit Weight	0.000 KG



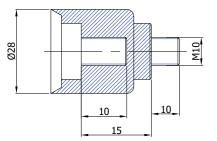
FEATURES	MJ18-15S
Material Information	Stainless steel / AISI 304
MJ15-15S/1	AISI 316
Compatible With	\$15, \$18
Unit Weight	0,009 KG



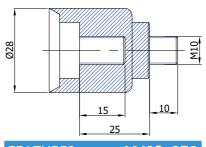
Material Information	Stainless steel / AISI 304
MJ22-15S/1	AISI 316
Compatible With	\$15, \$18
Unit Weight	0,009 KG



ILATOREO	MOLL LOO
Material Information	Stainless steel / AISI 304
MJ22-20S/1	AISI 316
Compatible With	\$15, \$18
Unit Weight	0,009 KG




FEATURES	MJ28-15S
Material Information	Stainless steel / AISI 304
MJ28-15S/1	AISI 316
Compatible With	\$15, \$18
Unit Weight	0.009 KG



FEATURES	MJ28-25S
Material Information	Stainless steel / AISI 304
MJ28-25S/1	AISI 316
Compatible With	\$15, \$18
Unit Weight	0 009 KG









+90 224 **211 44 73**



info@tunalift.com



www.tunalift.com